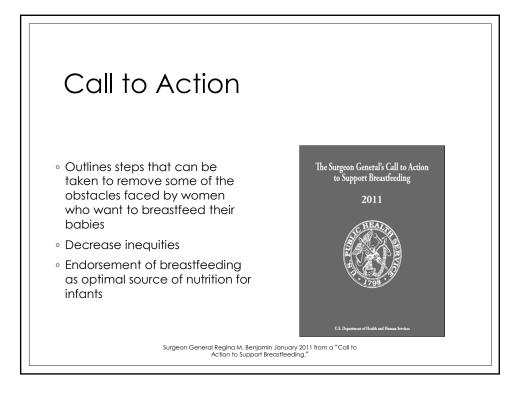


Breastfeeding Standards Breastfeeding is crucial for infants

- World Health Organization (WHO)
- American Academy of Pediatrics (AAP)
- Healthy People Goals (2020)
- Baby Friendly Hospital Initiative (BFHI) (1991)
- United States Breastfeeding Committee (USBC)
- $\circ\,$ Center for Disease Control and Prevention (CDC)
- Obesity Prevention Initiative
- U.S. Surgeon General Call to Action
- Affordable Care Act
- Breastfeed within one hour of birth
- Exclusive breastfeeding for six months

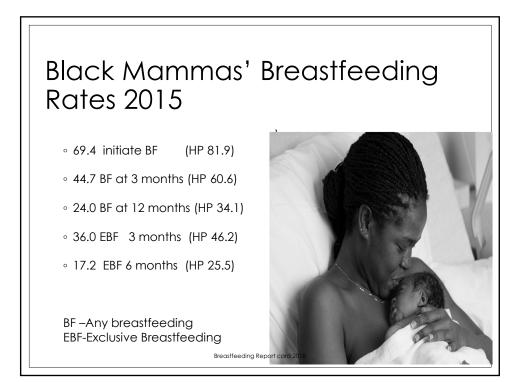


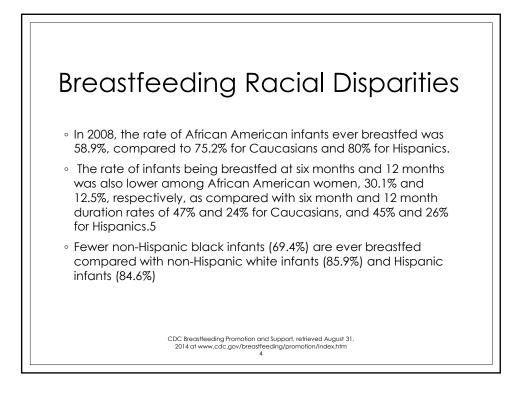


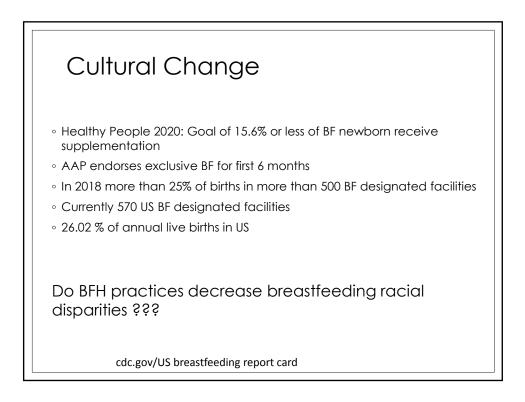


Centers for Disease Control and Prevention Breastfeeding Report 2007/2018

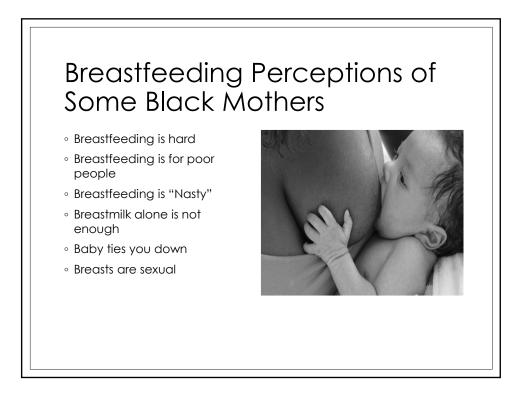
US Breastfeeding Outcome HP 2020 BF Goals •BF ever goal - 81.9% • BF initiation increased from 73.8% to 83.2% •BF at 6 months - 60.6% ∘6 months increased from 41.5 % to 47.2% •12 months increased from 20.9% to •BF at 1 year - 34.1 % 25.5% • Exclusive through 3 months • Exclusive through 3 months - 46.2% (AA 36.0) 30.5% to 46.9 • Exclusive through 6 months 11.3 to • Exclusive through 6 months - 25.5% 24.9 % (AA 17.2) Source: CDC and Prevention National Immunization Survey. Department of Health and Human Services, Breastfeeding Report Card











Black Mama Cultural Challenges

- Stress; Racial Discrimination
- Return to work early
- Low paying non supportive employers
- Infants in day care
- Mother/Grandmothers used formula
- Peers



Cultural Barriers

- Black slaves nursed white babies
- Forced wet nursing
- Impact of wet nursing for financial support
- Poor connection to breast feeding

Johnson, L., Kirk, R., Rosenblum, K.L., & Muzik, M. (2015)., www.chocolatemilk.doc Devane-Jognson ,Stepahanie (2016)

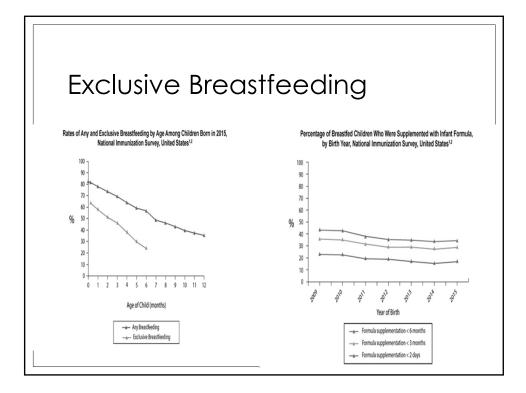


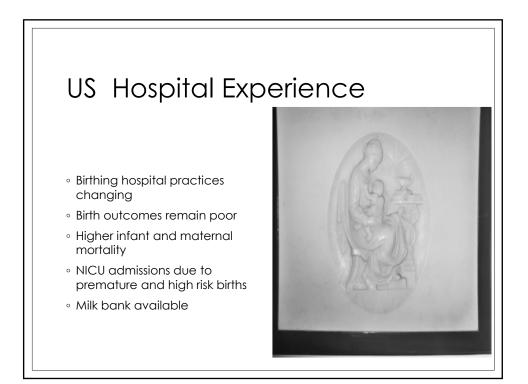
28

BF Among Infants Born in 2015/ Percentage Births Baby Friendly Hospitals

State	Ever BF	BF at 6 months	BF at 12 months	Exclusive BF -3 months	Exclusive BF -6 months	BF infants Supple <2days	Live Births At BFH 2018
US	83.2	57.6	35.9	46.9	24.9	17.2	26.1
Idaho	90.1	62.1	39.0	52.4	28.4	9.5	9.8
Miss.	63.2	35.4	18.3	28.2	13.0	25.1	12.5
Illinois	80.3	53.0	33.8	39.6	19.5	20.7	22.3
HP 2020 Goal	81.9	60.6	34.1	46.2 østfeeding Report Car	25.5	14.2	8.1

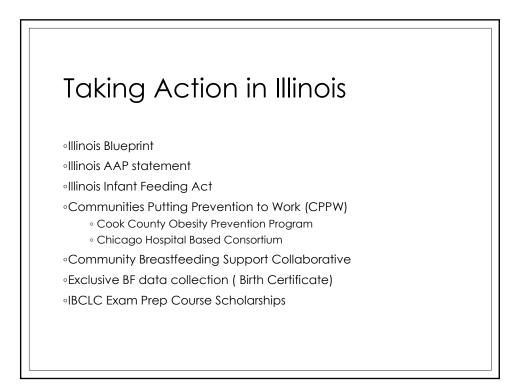
State	Ever BF Rate	BF at 6 months	BF at 12 months	Exclusive BF at 3 months	Exclusive BF a 6 months
Idaho	90.8%	58.9	35.4	52.4	23.2
Mississippi	47.2	26.2	13.0	20.0	7.6
Illinois	76.8	49.8	25.3	35.7	13.6
Illinois	76.8	49.8	25.3	35.7	13.6



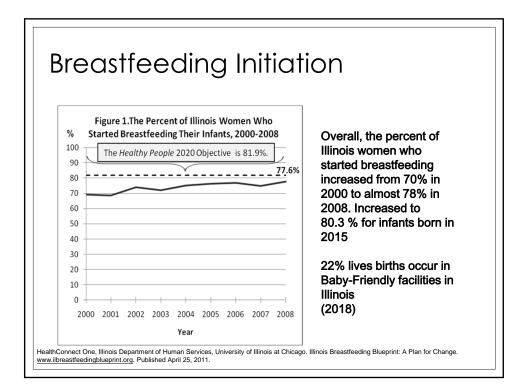


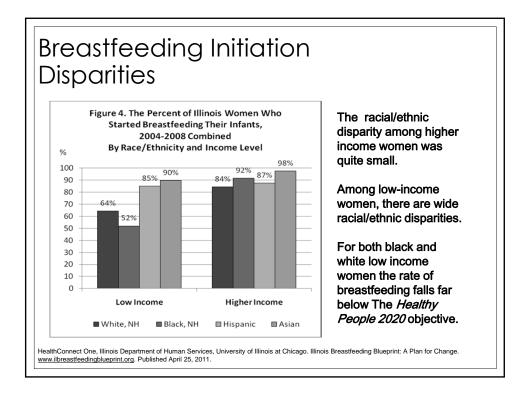


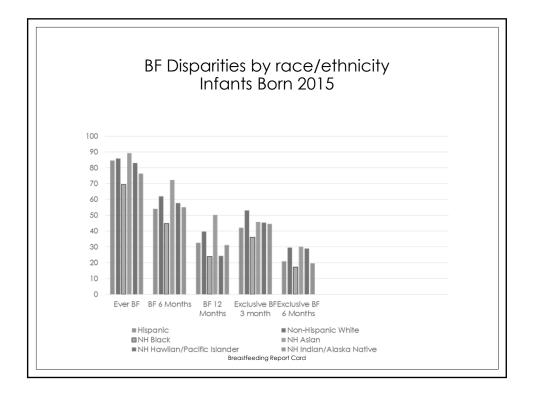
- Currently, 570 U.S. Baby-Friendly designated facilities
- Illinois now has 25 Baby Friendly Hospitals
- Illinois 22.3 % births at BFH
- US Goal 8.1 %
- $\circ\,$ US National birth at BF H 26.1 $\%\,$
- BF Rates in Illinois remain below the US goal

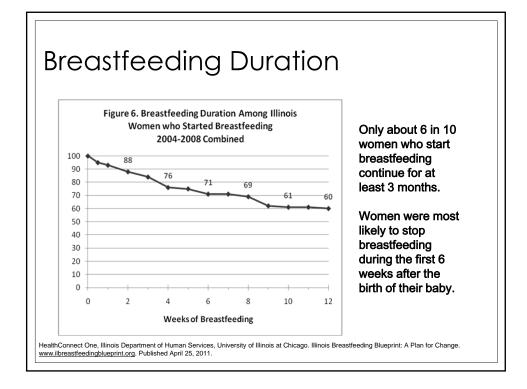


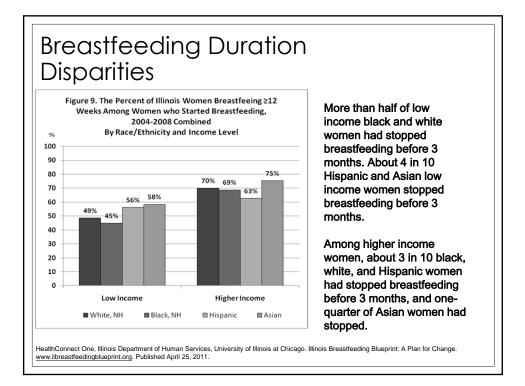
Illinois and Healthy People 2020							
The 2010, 2012 , 2018 CDC Breastfeeding Report Card: Data from the National Immunization Survey	Illinois 2007 (%)	Illinois 2009 (%)	Illinois 2015 (%)	HP2020 Goals (%)			
Breastfeeding Initiation (Ever Breastfed)	70.2	76.8	80.3	≥ 81.9			
Breastfeeding to 6 Months	36.0	49.8	53.0	≥ 60.5			
Breastfeeding to 12 Months	16.4	25.3	33.8	≥ 34.1			
Exclusive Breastfeeding to 3 Months	27.9	35.7	39.6	≥ 44.3			
Exclusive Breastfeeding to 6 Months	11.2	13.6	19.5	≥ 23.7			
Percent of live births occurring at Baby Friendly facilities	1.3	1.43	22.3	≥ 8.1			
Percent of breastfed infants receiving formula before 2 days of age	28.1	32.3	20.7	≤ 15.6			











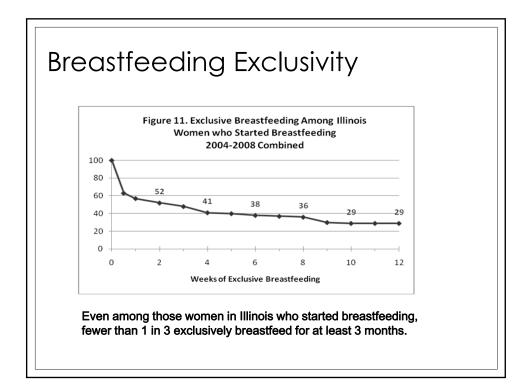
Impact of Hospital Practices in Illinois

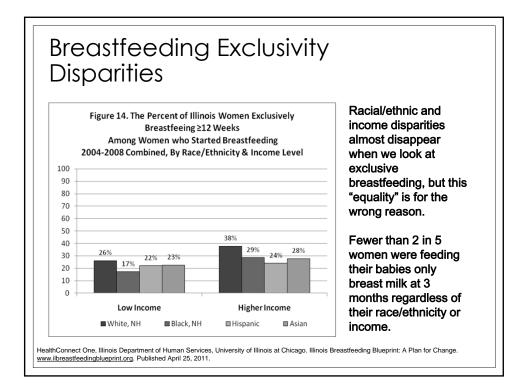
- Illinois women do not all share the same hospital experience in terms of breastfeeding support practices.
 - Black women are less likely to benefit from breastfeeding-supportive practices than white and/or Hispanic women.
 - Black women are also more likely than white and Hispanic women to experience the hospital practices that discourage breastfeeding: pacifier use and formula gift packs.

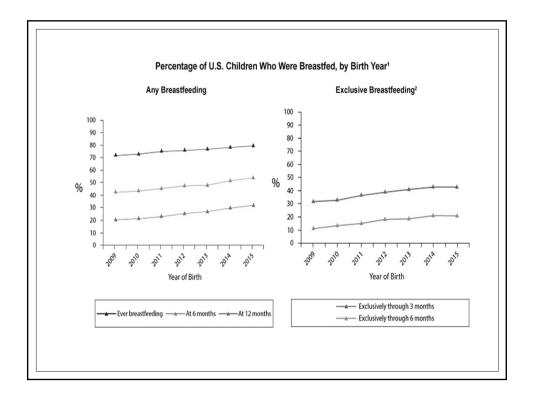


HC One Picture: Breastfeeding Peer Counselor Photo by Flint Chaney

HealthConnect One, Illinois Department of Human Services, University of Illinois at Chicago. Illinois Breastfeeding Blueprint: A Plan for Change. www.ilbreastfeedingblueprint.org. Published April 25, 2011.







Common Themes from Black Mamas

- Reasons for not initiating BF
- Fear of difficulty BF or fear of pain
- Family/Peer influence
- Maternal health/birth trauma
- Need to return to work
- Fear of embarrassment
- Prefer to bottle feed
- Lack of health care provider support

- Reasons Discontinue BF
- Not enough milk
- Breast discomfort or pain
- Infant breast rejection
- Returning to work
- Maternal illness
- Lack of health care support



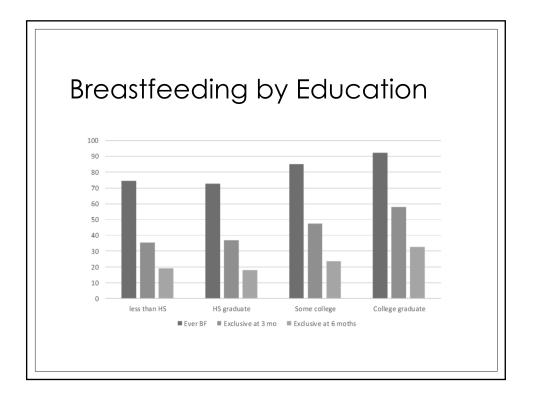
Perception of Black Breastfeeding Experience Social Issues •Research shows mixed results •Rural vs. Urban •Southern vs. northern •Fathers, grandmothers, and peer influence •Welfare reform •WIC support •Social ecological perspective (Johnson et al 2015)

Breastfeeding Norms Among Black Women



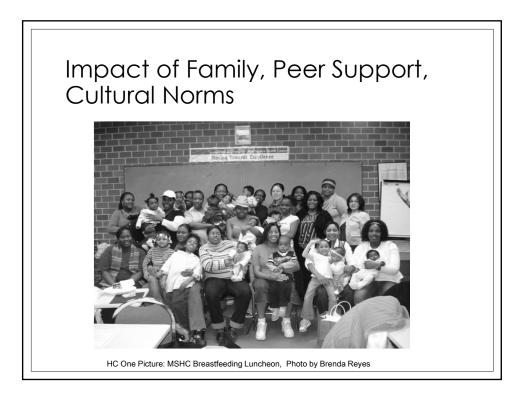


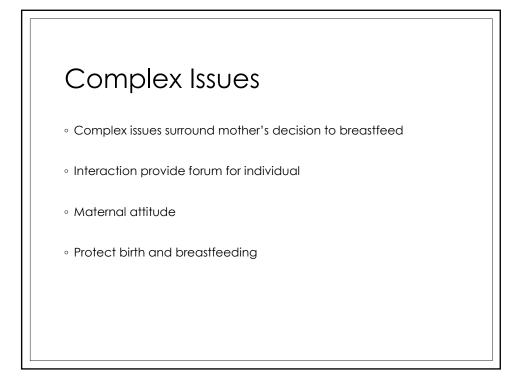




Remember...

- •Blacks are comprised of large heterogeneous population/ cultural experiences (American born, Afro-Caribbean, African, multi-cultural)
- •Different practices within each group
- •Build rapport
- Explore beliefs and values
- $\circ \ensuremath{\mathsf{Explore}}$ socio-economic reason that can impact her BF goal
- •Engage her and (family)
- Listen to her concerns and feelings








Infant Feeding Decisions

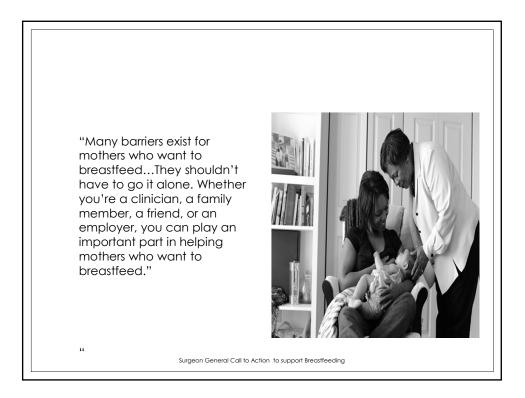
- Exploring mothers feelings
- Explore cultural beliefs
- Ask Open Ended Questions, Affirm, Educate (AAE)
- Remember be sensitive to cultural differences
- Employer breastfeeding support
- Help her reach her BF goal



Culturally Appropriate Support

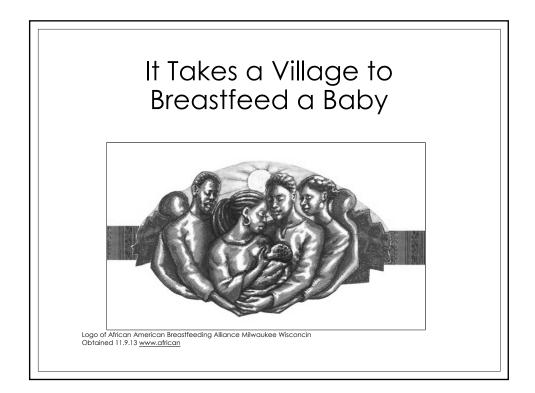
- Early unbiased prenatal support
- Breastfeeding education for mothers returning to work
- Postpartum follow up
- Need community organizations
- Cultural appropriate Care
- Peer Support/Increased IBCLC from Community
- Communication with mother is key



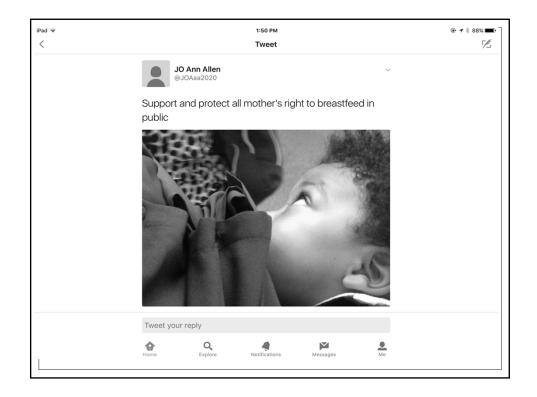









7/10/2019





References cont


Cottrell, B. H., & Detman, L. A. (2013). Breastfeeding concerns and experiences of african american MOTHERS. *MCN: The American Journal of Maternal Child Nursing,* 38(5), 297-304. doi:10.1097/NMC.0b013e31829a5606

DeMota, K., Bañuelos, J., Goldbronn, J., Vera-Beccera, L. E., & Heinig, M. J. (2012). Maternal request for in-hospital supplementation of healthy breastfed infants among low-income women. Journal of Human Lactation, 28(4), 476-482. doi: 10.1177/0890334412445299

Federal Government Web site managed by the <u>U.S. Department of Health and Human Services</u> 200 Independence Avenue, S.W., Washington, DC 20201

Fabiyi, C., Peacock, N., Herbert-Beirne, J., Handler, A. (2016). A qualitative study to understand nativity differences in breastfeeding behaviors among middle-class african american and african born women. Maternal & Child Health Journal, 20, 2100-2111. doi:10.1007/s10995-016-2029-6 Global Breastfeeding Advocacy Initiative, ADVOCACY BRIEF: Breastfeeding and Early Childhood Development. UNICEF, https://www.unicef.org/nutrition/files/BAI_bf_ecd_brief_final.pdf, accessed 29 April 2018.

Gross, S. M., Caulfield, L. E., Bentley, M. E., Bronner, Y., Kessler, L., Jensen, J., & Paige, D. M. (1998). Counseling and motivational videotapes increase duration of breast-feeding in african-american WIC participants who initiate breast-feeding. Journal of the American Dietetic Association, 98(2), 143-148. Retrieved from http://search.ebscohost.com.proxy.cc.uic.edu/login.aspx?direct=true&db=rzh&AN=107285733&site= ehost-live



References cont

- https://www.naccho.org/uploads/downloadableresources/Breastfeeding-Implementation-Guide-Final-11-15-2018.pdf
- https://www.naccho.org/programs/community-health/maternalchild-adolescent-health/breastfeeding-support